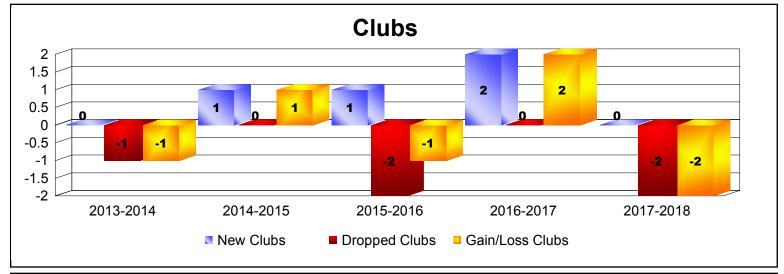
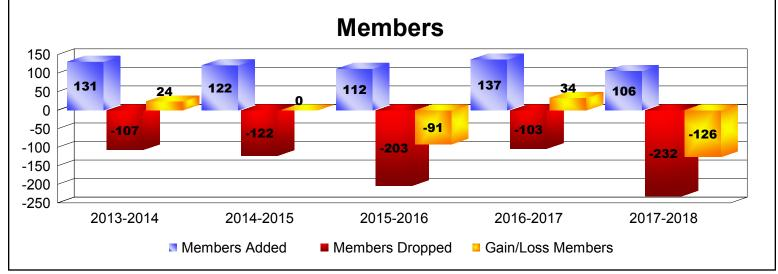
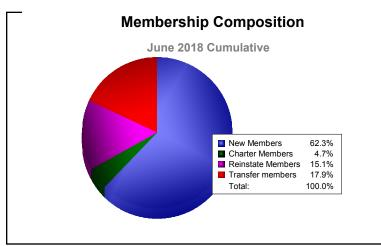
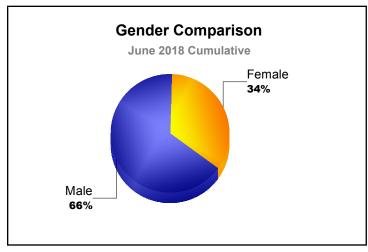
District 11 A1 As of June 2018 Cumulative

Year	New Clubs	Dropped Clubs	Gain/ Loss Clubs	New Members	Charter Members	Reinstate Members	Transfer Members	Total Member Added	Total Members Dropped	Gain/ Loss Members
2013-2014	0	-1	-1	108	0	19	4	131	-107	24
2014-2015	1	0	1	87	24	8	3	122	-122	0
2015-2016	1	-2	-1	70	31	8	3	112	-203	-91
2016-2017	2	0	2	86	40	8	3	137	-103	34
2017-2018	0	-2	-2	66	5	16	19	106	-232	-126
Average	1	-1	0	83	20	12	6	122	-153	-32









MBR0065 Page 1 of 1 8/27/2018 9:26:58AM